

ATMOSPIEME DESKS

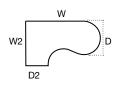
JAN 2020

An executive range of office furniture available in a selection of shapes including crescent conference. An adaptable design from managerial desks to multi-functional workspaces.



FEATURES & DETAILS

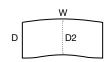
DESK SHAPES



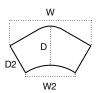




Rectangular



Double Wave Bow



Delta

DESK SPECIFICATION

- 25mm desk top made from grade E1 melamine faced high density particle board.
- 18mm modesty panels.

FRAME OPTIONS

- Desks are available with a panel or cantilever metal infill frame as standard.
- A straight wooden modesty panel is available as standard.

CABLE PORTS

· All desks are supplied with two round, silver coloured cable ports.

CABLE MANAGEMENT

• Cable management trays and a cable riser are available to purchase separately.

PEDESTAL SPECIFICATION

- 25mm top and drawer fronts with an 18mm unit.
- Metal drawer system.
- Anti-tilt mechanism
- Integral central locking, 2 keys are supplied.
- Height levelling feet / castors are supplied.
- Silver bow handles.

METAL & WOOD FINISHES

QS: Quick Ship | GROUP A: Subject to a longer lead time.

QUICK SHIP

Not Available

GROUP A

Metal Finishes















LO Light Oak

Wood finishes are heat, stain and scratch resistant when used for their intended purposes.

Please add the metal and wood suffix to your code when ordering eg: ATCC20PSMLSBI

Designed with an integrated meeting area, the crescent conference desk provides an informal meeting solution in an executive office.



AvailableNot Available

CRESCENT CONFERENCE, PANEL



| W x W2 x D x D2 x H (mm) | Left Hand | Right Hand | QS | Grp A | RRP |
|-------------------------------|------------|------------|----|-------|---------|
| 2000 x 1200 x 800 x 600 x 725 | ATCC20PSML | ATCC20PSMR | 0 | • | £717.57 |
| 2200 x 1200 x 800 x 600 x 725 | ATCC22PSML | ATCC22PSMR | 0 | • | £747.74 |

CRESCENT CONFERENCE, CANTILEVER



| W x W2 x D x D2 x H (mm) | Left Hand | Right Hand | QS | Grp A | RRP |
|-------------------------------|-------------|-------------|----|-------|---------|
| 2000 x 1200 x 800 x 600 x 725 | ATCC20ISMLS | ATCC20ISMRS | 0 | • | £847.34 |
| 2200 x 1200 x 800 x 600 x 725 | ATCC22ISMLS | ATCC22ISMRS | 0 | • | £877.51 |

RECTANGULAR, PANEL



| W x D x H (mm) | Code | QS | Grp A | RRP |
|------------------|-----------|----|-------|---------|
| 600 Deep | | | | |
| 800 x 600 x 725 | ATRS80PSM | 0 | • | £324.60 |
| 1000 x 600 x 725 | ATRS10PSM | 0 | • | £333.59 |
| 1200 x 600 x 725 | ATRS12PSM | 0 | • | £342.54 |
| 1400 x 600 x 725 | ATRS14PSM | 0 | • | £358.65 |
| 1600 x 600 x 725 | ATRS16PSM | 0 | • | £374.79 |
| 1800 x 600 x 725 | ATRS18PSM | 0 | • | £389.17 |
| 800 Deep | | | | |
| 800 x 800 x 725 | ATRE80PSM | 0 | • | £329.86 |
| 1000 x 800 x 725 | ATRE10PSM | 0 | • | £342.59 |
| 1200 x 800 x 725 | ATRE12PSM | 0 | • | £356.85 |
| 1400 x 800 x 725 | ATRE14PSM | 0 | • | £371.19 |
| 1600 x 800 x 725 | ATRE16PSM | 0 | • | £389.11 |
| 1800 x 800 x 725 | ATRE18PSM | 0 | • | £448.57 |

RECTANGULAR, CANTILEVER



| W x D x H (mm) | Code | QS | Grp A | RRP |
|------------------|-----------|----|-------|---------|
| 600 Deep | | | | |
| 800 x 600 x 725 | ATRS80ISM | 0 | • | £454.37 |
| 1000 x 600 x 725 | ATRS10ISM | 0 | • | £463.36 |
| 1200 x 600 x 725 | ATRS12ISM | 0 | • | £472.31 |
| 1400 x 600 x 725 | ATRS14ISM | 0 | • | £488.42 |
| 1600 x 600 x 725 | ATRS16ISM | 0 | • | £504.56 |
| 1800 x 600 x 725 | ATRS18ISM | 0 | • | £518.94 |
| 800 Deep | | | | |
| 800 x 800 x 725 | ATRE80ISM | 0 | • | £459.63 |
| 1000 x 800 x 725 | ATRE10ISM | 0 | • | £472.36 |
| 1200 x 800 x 725 | ATRE12ISM | 0 | • | £486.62 |
| 1400 x 800 x 725 | ATRE14ISM | 0 | • | £500.96 |
| 1600 x 800 x 725 | ATRE16ISM | 0 | • | £518.88 |
| 1800 x 800 x 725 | ATRE18ISM | 0 | • | £578.34 |

QS: Quick Ship | GROUP A: Subject to a longer lead time.

DOUBLE WAVE BOW, PANEL



| W x D x D2 x H (mm) | Code | QS | Grp A | RRP |
|------------------------|-----------|----|-------|---------|
| 1600 x 875 x 800 x 725 | ATWB16PSM | 0 | • | £531.05 |
| 1800 x 875 x 800 x 725 | ATWB18PSM | 0 | • | £556.20 |
| 2000 x 875 x 800 x 725 | ATWB20PSM | 0 | • | £624.54 |

Available

Not Available

DOUBLE WAVE BOW, CANTILEVER



The stylish double wave bow desk features an elegant curve front, perfect for making a great first impression.

| W x D x D2 x H (mm) | Code | QS | Grp A | RRP |
|------------------------|------------|----|-------|---------|
| 1600 x 875 x 800 x 725 | ATWB16ISMS | 0 | • | £660.82 |
| 1800 x 875 x 800 x 725 | ATWB18ISMS | 0 | • | £685.97 |
| 2000 x 875 x 800 x 725 | ATWB20ISMS | 0 | • | £754.31 |



DELTA, PANEL



| W x W2 x D x D2 x H (mm) | Code | QS | Grp A | RRP |
|--------------------------------|-----------|----|-------|---------|
| 2076 x 1279 x 1200 x 800 x 725 | ATDL12PSM | 0 | • | £618.80 |

DELTA, CANTILEVER



| W x W2 x D x D2 x H (mm) | Code | QS | Grp A | RRP |
|--------------------------------|------------|----|-------|---------|
| 2076 x 1279 x 1200 x 800 x 725 | ATDL12ISMS | 0 | • | £748.57 |

QS: Quick Ship | GROUP A: Subject to a longer lead time.

PEDESTALS

All Atmosphere pedestals come with metal to metal fixings and metal drawers adding extra durability and strength.

Atmosphere pedestals also include an in-built anti-tilt mechanism for safety.















Mobile 2 Drawer

Mobile 3 Drawer

Under Desk 3 Drawer

Under Desk 4 Drawer

Narrow Under Desk, 3 Drawer

Desk High 3 Drawer

Desk High 4 Drawer

| Pedestal | W x D x H (mm) | 2 Drawer | 3 Drawer | 4 Drawer | QS | Grp A | RRP |
|-------------------|-----------------|----------|----------|----------|----|-------|---------|
| Mobile | 430 x 600 x 545 | ATMP60D2 | ATMP60D3 | - | 0 | • | £343.29 |
| Under Desk | 430 x 600 x 665 | _ | ATUP60D3 | ATUP60D4 | 0 | • | £455.77 |
| Narrow Under Desk | 342 x 600 x 665 | _ | ATNP60D3 | _ | 0 | • | £412.54 |
| Desk High 600 D | 430 x 600 x 725 | _ | ATDP60D3 | ATDP60D4 | 0 | • | £455.77 |
| Desk High 800 D | 430 x 800 x 725 | - | ATDP80D3 | ATDP80D4 | 0 | • | £520.65 |

| Mobile Conversion Kit | Description | Code | QS | Grp A | RRP |
|-----------------------|---------------------------------------|------------|----|-------|--------|
| | Converts desk high pedestal to mobile | ATMPCONKIT | 0 | • | £23.63 |

Available

QS: Quick Ship | GROUP A: Subject to a longer lead time.



Not Available

CABLE MANAGEMENT

All Atmosphere desks are available with optional cable management which slots easily into place upon assembly.

AvailableNot Available

CABLE TRAYS



The cable tray can be mounted inside or outside of a modesty panel.

Available in Silver with or without a socket adaptor.

| Description | Code | QS | Grp A | RRP |
|-------------------------|--------------|----|-------|---------|
| Crescent Conference | | | | |
| Fits return of any desk | ATCTRAY12CRS | 0 | • | £95.40 |
| Fits 2000mm wide desk | ATCTRAY16CRS | 0 | • | £104.54 |
| Fits 2200mm wide desk | ATCTRAY18CRS | 0 | • | £109.03 |
| Rectangular | | | | |
| Fits 800mm wide desk | ATCTRAY80RES | 0 | • | £86.29 |
| Fits 1000mm wide desk | ATCTRAY10RES | 0 | • | £90.80 |
| Fits 1200mm wide desk | ATCTRAY12RES | 0 | • | £95.40 |
| Fits 1400mm wide desk | ATCTRAY14RES | 0 | • | £99.97 |
| Fits 1600mm wide desk | ATCTRAY16RES | 0 | • | £104.54 |
| Fits 1800mm wide desk | ATCTRAY18RES | 0 | • | £109.03 |
| Delta | | | | |
| Fits 1200mm wide desk | ATCTRAY12DLS | 0 | • | £95.40 |

VERTICAL CABLE RISER



| Description | Colour | Code | QS | Grp A | RRP |
|---|--------|-------------|----|-------|--------|
| Fits to cantilever frame. Attaches inside cantilever frame to conceal cables. | Silver | ATCPLATECCS | 0 | • | £64.86 |

PORT HOLES



Easy to retrofit, incorporates an under desk, hand tightened barrel nut to fix unit in place. All power and data cables exit from the base of the unit.

| Description | | Colour | Code | QS | Grp A | RRP |
|--|--|-------------------------|--|----|-------|---------|
| Port Hole | x Power socket and 1m mains cable Power socket 3.15A individually fused with 1m mains cable to 3 pin connector | Black Grey White | ACPORTSOCKBK ACPORTSOCKGY ACPORTSOCKWH | 0 | • | £137.55 |
| Port Hole with USB Socket | 1 x Power socket, 1 x USB socket, 1m mains cable, 2m USB lead Power socket 3.15A individually fused with 1m mains cable to 3 pin connector and 2m USB lead. | Black Grey White | ACPORTUSBBK ACPORTUSBGY ACPORTUSBWH | 0 | • | £138.60 |
| Power Hole with RJ45 Cat6 Socket | x Power socket, 1 x RJ45 Cat6 socket, 1m mains cable, 3m data lead Power socket 3.15A individually fused with 1m mains able to 3 pin connector with 3m data lead. | Black, Grey White | ACPORTRJ45BK ACPORTRJ45GY ACPORTRJ45WH | 0 | • | £194.25 |

Port holes feature individual fuse and are independently certified to BS 5733.



OFFICE (By Appointment Only) C/o Supreme Windows | Fence Bank North | Walpole Highway Wisbech | Cambs. | PE14 7QS

T: 07733 333069 | E: louise@azure-interiors.co.uk

www.azure-interiors.co.uk









January 2020

E&OE January 2020

Images featured within this brochure are for illustrative purposes and appearances may vary from those shown. Due to our ongoing initiatives, Lee & Plumpton Ltd. reserve the right to change, modify or delete products at any time without notification.

